

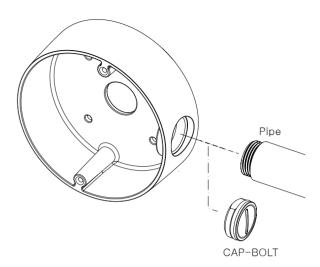
Product Overview

This product is an adaptor used to install our Vandal Dome Camera (XNV-6011)in the electric gang box or on the wall or ceiling.

Installation Precautions

Please make sure to install on an area which is strong enough to support more than 4 times of the total weight of this product and the camera. Depending on some installation conditions, this product can be connected to 0.75" PF which is a screw peak processed pipe.

2 Remove the cap-bolt in the selected direction before inserting the pipe.



Package

MOUNT-BRACKET



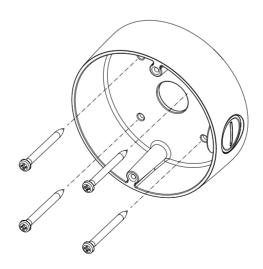
SCREW-SPECIAL ANCHOR



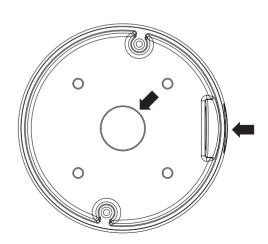
SCREW-MACHINE

Installation

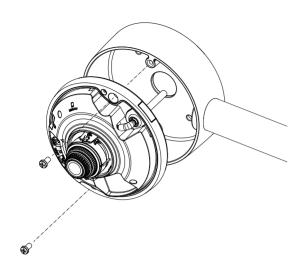
1 Install the mount bracket on a desired position.



However, take into consideration the pipe insertion direction.
There are two directions available for inserting the pipe.

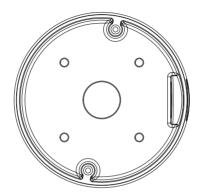


3 Attach the case-bottom to the mount bracket.



Product Outline







Product Specifi cations

| Weight | 262g |
|--------------------------|------------|
| Material | Aluminum |
| Operating Temperature | -50°C~60°C |
| Operating Humidity | 0~100% |

MEMO